Prices, Diagnostic Tests and the Demand for Malaria Treatment: Evidence from a Randomized Trial

Jessica Cohen Harvard School of Public Health & Brookings

Joint Work with Pascaline Dupas (UCLA) & Simone Schaner (MIT) *Preliminary and incomplete*

Current State of Malaria Control

- Big donor \$ and celeb campaigns ("veto the squito") helped scale up malaria prevention efforts in Africa
 Wide scale bed net campaigns & spraying
- Results have been mixed across countries, but evidence suggests declines in malaria-related mortality & morbidity
- Malaria **treatment** efforts have made smaller strides
- Currently < 15% of children under 5 with malaria are treated with **effective medication**

Parasite Resistance & Rebounding Malaria

- Gains made in 1960s-70s in GMEP;
 DDT & Chloroquine (CQ)
- CQ was cheap, effective & easy to produce
- Public health message was to presumptively treat fever with CQ
 - prob(malaria|fever) was high & treatment was cheap
 - Simple message probably saved many lives
- Widespread resistance in early 90s fueled rebounds in malaria morbidity & mortality seen in recent decades

Malaria Parasite Resistance (Cont.)

- Subsequent antimalarials (AQ, SP...) gotten more expensive & remain effective for less time
- Only current effective antimalarial is Artemisinin
- At \$5-6 per dose, unaffordable to most living in SSA
 Western Kenya, ave daily wage is \$1.50 & 850 clinical episodes of malaria per 1000 ppl per year
- This is price in retail sector (drug shops), where majority of Africans first seek treatment

– Public facilities far, under-staffed & under-stocked

• Even in public sector, Artemisinin often stocked out

"Saving Lives, Buying Time"

Proposed policy solution has gained consensus

- ➔Produce Artemisinin Combination Therapies (ACTs), subsidize them enough to encourage market-share
 - -Crowd out Artemisinin monotherapy & older, less effective treatments
- →Objectives:

increase access to effective medication by drastically (95%) reducing price

2) stem resistance by encouraging combination therapy

 → Implemented through the Affordable Medicines Facilitymalaria (AMFM) (Global Fund, WHO, DfID, etc.)
 —Roughly 95% subsidy on ACTs to first-line buyers

Subsidy for ACTs

- AMFm operate in pilot phase for 2 years in 8 countries (Africa + Cambodia)
- Several unique elements of this approach:
 - Use price (subsidy) to regulate a global public good
 - Take importance of retail sector OTC treatment as given
 - Only regulate price at top of supply chain, reducing admin complexity & allowing final price to float
- First best is to tax monotherapy according to use:
 - Not feasible, given heavy retail sector treatment
 - Also, ACT price reduction necessary in context of severe credit and cash constraints in malaria-endemic populations

Access vs. Targeting Tradeoff

- Subsidy this large likely to dramatically increase access to ACTs in Africa & stem resistance:
 - interruption of transmission
 - crowd-out monotherapy
- However, also likely to dramatically increase inappropriate treatment w ACTs. Why?
 - (1) Most people self-diagnose (fever, aches, etc.) and buy OTC medication
 - (2) Even those going to facility usually treated based on clinical diagnosis (fever history)
 - (3) Malaria control efforts have reduced the probability that fever = malaria (mostly caused by cold/flu or bacterial infection).
- ➔ Fever-based diagnosis almost no better than a random draw from the population at this point!

Risks of Over-treatment

- Treating a large number of non-malarial illness with ACTs is bad for several reasons:
- 1) Wastes subsidy money
- 2) Can accelerate resistance to artemisinin
- 3) Impedes learning about ACT (& ITN) effectiveness
- 4) Delays proper treatment for true cause of illness
 - Pneumonia leading cause of death for < 5's. Many are mistakenly treated w/antimalarials.
- 5) Complicates estimates of global malaria burden & tracking progress of malaria control interventions
- ➔ Increasing access to malaria diagnostics can improve all of these

Rapid Diagnostic Tests

- RDTs have made expanded access to diagnosis a much easier proposition
- Most health facilities in Africa do not have working microscopy + skilled lab technicians
- These tests are highly accurate in field conditions, straightforward to learn & take 15 minutes
- Already being used somewhat in public sector facilities
- ➔ Any attempt to increase access to diagnosis in Africa will have to consider use of RDTs in the private (retail) sector as well

This Study: Increasing Access to Diagnostics in Kenya

- We explore whether dual objectives of increased access & reduced over-treatment can be achieved
 - 1) Make subsidized RDTs for malaria available alongside subsidized ACTs in rural drug shops
 - 2) Create financial incentives for people to be diagnosed prior to purchasing ACTs
- Main idea: if RDTs are accessible and priced properly wrt ACTs, people should want diagnosis
 - Why waste money on ACTs and delay proper treatment?
- If RDTs successfully improve targeting of ACT subsidy to malaria-positive people, potentially cost-saving to subsidize RDTs as well

Main Features of Experimental Design

- Vouchers for ACTs & RDTs at randomly varying prices to households in catchment area of 4 drug shops
- Some hhs got only ACT but were offered surprise test when came to redeem:
 - This tells us the extent to which ACT buyers under AMFm (which has no planned RDT subsidy) actually have malaria
- Our primary interest is comparing AMFm world with and without subsidized RDTs along two dimensions: uptake of ACTs & targeting of ACTs to malaria-positive people

3 Key Questions:

- 1) What fraction of ACT buyers actually have malaria?
- 2) Can RDTs increase share of ACT buyers w/ malaria?
- 3) If so, is this cost-effective?

Preview of Results

- Uptake of ACTs not very price sensitive
 Overall awareness that ACTs are more effective is low
- Less than 40% of older children & adults for whom ACTs are bought test +
- Positivity of ACT users increases with ACT price
 - Largely due to age composition of users (younger) at higher prices
- RDTs are popular
 - Only minority of hh's who buy ACTs do not redeem the RDT voucher first (at all RDT prices)

Preview of Results (Cont.)

- But RDTs only improve targeting modestly
 - Availability of subsidized RDTs increases the share of ACT buyers with malaria by 11 percent
- This is because large share (60%) of people who test negative ignore results and buy ACTs anyway
 - Some could be keeping meds for later, but we have suggestive evidence that it's because they don't believe the test
- Investing in strategies to improve adherence to test could be very cost-effective
- Subsidizing RDTs becomes more cost-effective as:
 - They are used for older ages (especially older children & adults)
 - Endemicity is lower
 - Adherence to test results is higher

Limitations

• Only observe behavior for 4 months—can't observe demand if no malaria episodes in hh

– Malaria episodes balanced across treatment groups

- Only could afford to give two vouchers—if had > 2 malaria episodes wanted to treat, we could underestimate demand
 - Might not be serious problem (<20% of hh's redeem both vouchers)
- →Overall, exact level and slope of demand curve may not be right
 - ➔ And we are hoping to get estimates of clinical malaria arrival rates to do structural estimation

Limitations (Cont.)

- Cannot be precise about impact on ACT access overall, because no objective measure of crowd out
 - Have self-reported data but could have recall bias, social desirability bias, etc.
 - We have several reasons to believe crowd out was limited, from other study in this area & because public sector stocking of ACTs irregular
- →Cannot say exactly what impact of AMFm (ACT subsidies) will be on ACT access overall
- →But our focus is on comparing uptake & targeting of ACTs with & w/out an accompanying RDT subsidy, which is not compromised

Study Design

- 3 districts in Western Kenya (endemic malaria)
- Rural, subsistence farmers, daily wage = \$1.50
- Sampled every household within **4km radius** of **4 drug shops** for total of **2928 hhs**
- Vouchers could be redeemed at specific DS only, trained field officers posted at shop to sell ACTs & do RDTs
- Randomization stratified by: 1) Drug Shop; 2) Distance of hh to drug shop; 3) Whether or not hh had children
- Study duration 4 months; baseline survey (w/voucher distribution) & endline survey
- Vouchers had no expiration date; bought back at endline





Experimental Variation

		ACT Treatment Group				
		ACT 40 (\$.50)	ACT 60 (\$.75)	ACT 100 (\$1.25)	ACT 500 (\$5; Control)	Totals
b	RDT Free	169	177	173	0	519
RDT Treatment Group	RDT 15, Refund	0	239	233	0	472
	RDT 15	242	237	241	0	720
RDT T	No RDT	343	342	343	189	1217
	Totals	754	995	990	189	2928

Why Vary ACT Prices?

- Under AMFm final price is unknown and will likely vary:
 Retail mark-ups of antimalarials in Africa are huge and variable
- Our ACT price range captures range of prices of alternative antimalarials (lowest to highest quality)

What is the impact of ACT price on uptake and on fraction of buyers who are malaria-positive (targeting)?

Uptake: Measured by voucher redemptionMalaria-positivity: Sub-sample of hhs got just ACT voucher, but offered surprise test when came to redeem

- 1) Gives fraction of ACT buyers testing positive under AMFm
- 2) Explores impact of ACT price on malaria-positivity

ACT Voucher Pricing

- Antimalarials are priced by dose (age)
- ACT vouchers were randomized by ACT price per pill

	Recommended Dose and Corresponding Dose Cost for:				
	Adult (14+)	Ages 9-13		Ages 4-8	Ages 3m-3y
Dose	4 pills, twice	3 pills, twice a		2 pills, twice a	1 pill, twice a
Price Per Pill	a day for three days	day for three days		day for three days	day for three days
Ksh 20.83 (Control)	Ksh 500 (\$5)		Ksh 375	Ksh 250	Ksh 125
Ksh 4.16	Ksh 100 (\$1.25)		Ksh 75	Ksh 50	Ksh 25
Ksh 2.50	Ksh 60 (\$.75)		Ksh 45	Ksh 30	Ksh 15
Ksh 1.66	Ksh 40 (\$.50)		Ksh 30	Ksh 20	Ksh 10

Why Vary RDT Prices?

- Can RDTs be made attractive with financial incentives?
 Other barriers to diagnosis exist of course
- So always price RDTs < ACTs & explore cases in which incentives should be most high-powered

(1) RDT is free

- If alternative is presumptive treatment, why not take RDT and avoid potential cost of ACT?
- (2) RDT price < ACT price, and refundable if test +
 - Pay same price as presumptive treatment if test +, and pay less than presumptive treatment if test –
- (3) RDT is cheap
 - More likely policy case w/ subsidized RDTs but shop owners make a margin

Baseline Characteristics & Randomization Check

		P-Value (ACT	P-Value (RDT	
	Mean	Treatment)	Treatment)	
	(1)	(2)	(3)	
Characteristics of Interviewed	d Head			
Age (years)	38.829	.027	.188	
Education (years)	5.451	.404	.017	
Literate	0.618	.527	.026	
Married	0.782	.398	.071	
Household Characteristics				
Number members	5.330	.293	.649	
Acres Land	2.232	.255	.138	
Distance from drug shop (km)	1.670	.837	.080	
Baseline Malaria Knowledge and Health Practices				
Number bednets	1.778	.548	.217	
Share HH Slept Under Net	0.577	.573	.266	
Heard of Coartem	0.424	.861	.397	
Heard of RDTs	0.144	.592	.373	
Hemoglobin Testing				
Any with Severe Anemia	0.545	.174	.168	
Any with Moderate Anemia	0.602	.038	.357	

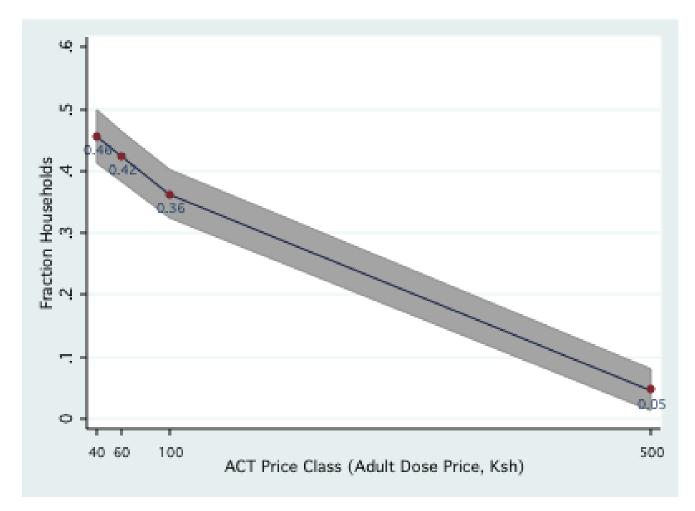
Treatment Seeking at Baseline

	Household Level	Episode Level
	(1)	(2)
Overall Incidence (Past Month)		
Malaria Episodes/HH Member	.246	
At Least One HH Member Had Malaria	.685	
Diagnosis Channel (If Had Malaria Episo	de)	
Public health facility	.466	.366
Drug Shop	.176	.148
Self	.514	.459
Source of Antimalarials (If Had Malaria	Episode)	
No Antimalarial Taken	.292	.221
Public health facility	.541	.345
Drug Shop	.558	.407
Type of Medication Taken (If Took Antin	nalarial)	
ACT	.307	.273
Sulfadoxine-Pyrimethamine (SP)	.157	.128
Amodiaquine (AQ)	.272	.231
Testing (If Had Malaria Episode)		
Took microscopy test	.251	
Took RDT	.040	
Cost Per Episode (If Took Antimalarials)		
Total Antimalarial Cost (Ksh)	127	131

In sum, baseline treatment seeking behavior suggests that people in this region of Kenya:

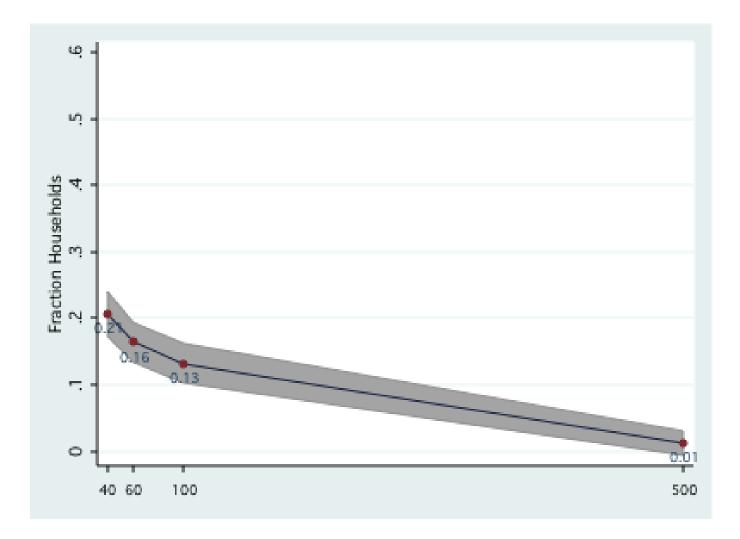
- Have frequent malaria episodes
- Typically self-diagnose or receive a clinical diagnosis without a blood test
- Often buy medication from drug shops
- Take ACTs a minority of the time
- Have substantial out-of-pocket expenditures on malaria episodes

ACT Take-Up



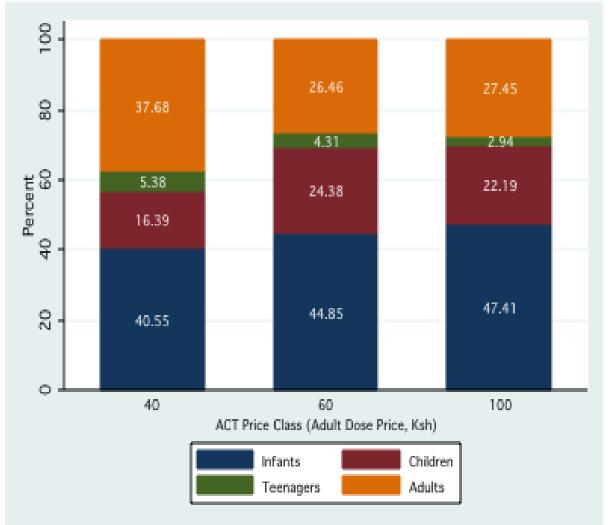
- Not much price sensitivity
- Big increase in ACT uptake in private sector from subsidy, but cannot infer impact on overall ACT access b/c some getting from public sector

Second Voucher Redemptions



Impact of ACT Price on Age Composition of Buyers

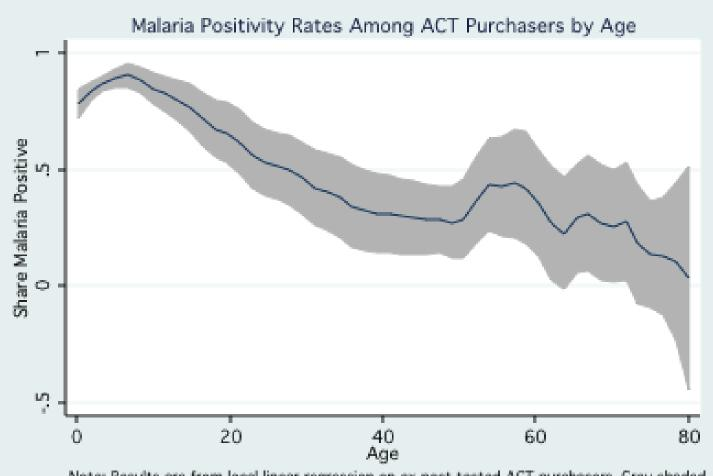
• Important reason for low price sensitivity is vouchers being used for younger members at higher price classes



Malaria Positivity by Age

- The fact that the age of buyers declines with ACT price class has implications for targeting toward malaria positive people
- Prob. of testing positive highly correlated w/ age
- Among those buying ACTs in the surprise RDT group:
 - 80-90% of buyers under age 9 (2 lowest ACT dose groups) test positive
 - 40-50% over age 9 test positive
- This is due to acquired immunity

Local linear regression of positivity on age for surprise RDTs



Note: Results are from local linear regression on ex-post tested ACT purchasers. Grey shaded area represents 95% confidence interval of estimates.

Malaria Positivity Increases w ACT Price Class

Dependent Variable is: Tested Positive for Malaria						
	All	Adults/Teens	Children/Infants			
	(1)	(2)	(3)			
Specification 1: ACT Price Dur	Specification 1: ACT Price Dummies (Ksh 40 Omitted)					
ACT 60	0.069	0.055	-0.013			
	(0.042)	(0.085)	(0.045)			
ACT 100	.089**	0.071	0.024			
	(0.045)	(0.091)	(0.046)			
Mean DV (omitted)	0.671	0.429	0.832			
Specification 2: Linear ACT Price						
ACT Price	.129*	0.108	0.054			
	(0.071)	(0.156)	(0.070)			
Mean DV	0.74	0.50	0.86			
<u> </u>	686	221	465			

• 100Ksh (\$1.25) increase in ACT price increases fraction of buyers who are malaria positive by 13 percentage points (18%)

Other Selection Effects?

- Positivity increases with ACT price partly b/c of age
- Also likely that people willing to pay more for severe illness & more severe illness likely to be malaria
- On the other hand, richer people might be healthier & able to afford higher priced ACTs
- Overall no selection effects of ACT price on SES
- Only find child's HB to be decreasing significantly w/ price paid
 - Consistent with higher willingness to pay to treat more severe illness
 - But can't make much of this given lack of significance on so many other variables

Relationship b/t Demographics of ACT buyers & ACT Price Class

	Coefficient
	on ACT Price
Head education	-0.420
	(.503)
Head Literate	-0.023
	(.060)
Mother's Hb	1.229
	(.946)
Child's Hb	843*
	(.499)
Acres land	-0.059
	(.358)
Permanent Roof	-0.048
	(.068)
Had Malaria Last	
Month	-0.006
	(.051)
Treats Water	
Regularly	0.128**
	(0.064)
Distance to chemist	-0.006
	(0.022)
Heard of Coartem	0.066
	(0.064)

RDT Take-Up & Price Sensitivity

- 37% of hh's receiving an RDT voucher redeemed them, no difference across RDT prices
 - Or across ACT prices (i.e. people not more likely to use RDT when ACT price is higher)
 - In general, found no significant interaction effects so don't report on them here
- **But RDTs popular** in the sense that 80% of people coming to drug shop for any reason, used an RDT
 - That is, only 20% of hh's that had RDT voucher and came to buy ACTs did *not* use the RDT voucher

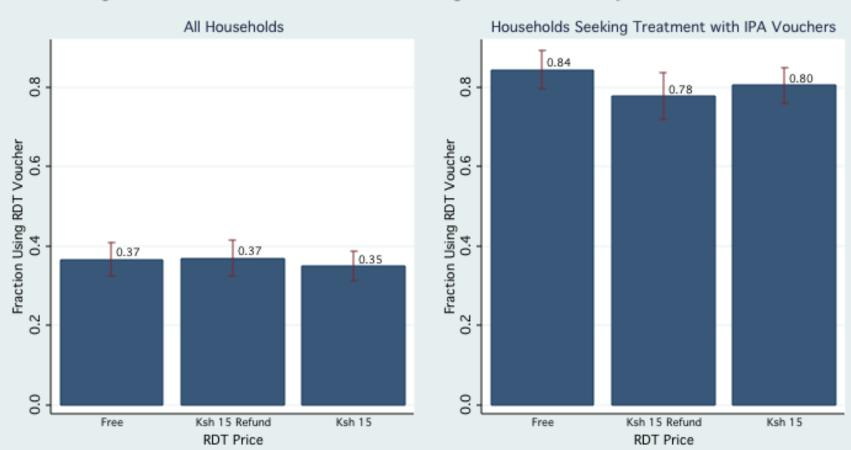


Figure 5. Share of Households Redeeming RDT Vouchers by RDT Treatment

Note: Red bars indicate 95 percent confidence intervals for estimates.

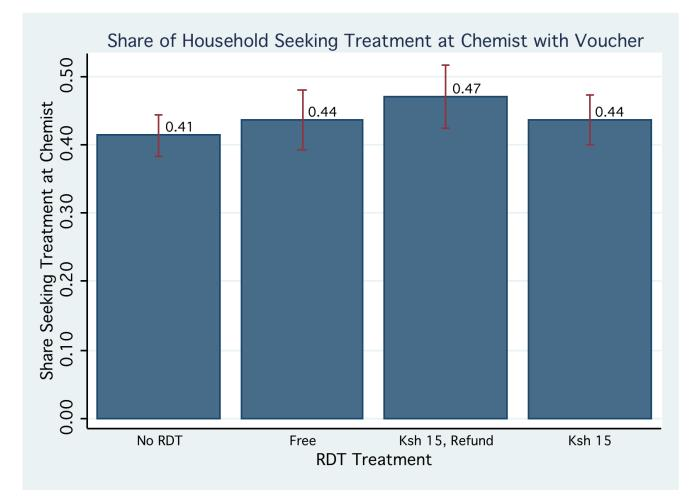
Impact of RDTs on ACT Targeting

- Two ways availability of RDTs could influence targeting of ACT subsidy to malaria-positive people:
- 1) "Information Effects": people who learn they are positive have higher willingness to pay for ACTs than those who learn they are negative
- 2) "Selection Effects": impact of making RDTs available on who shows up to drug shop
 - Could draw people from public sector
 - Could draw people who otherwise would not seek treatment (DHS : > ½ of children with suspected malaria seek no treatment)

- What does this mean for ACT targeting to malaria positive people?
- 1) Information Effects: improve targeting
- 2) Selection Effects: could go either way
 - Availability of cheap, accessible RDTs could draw less sick people (less likely to have malaria) to drug shop
 - Or could draw very sick people who would have gone to public sector
- → Net effect of RDTs will depend on both

Selection Effects

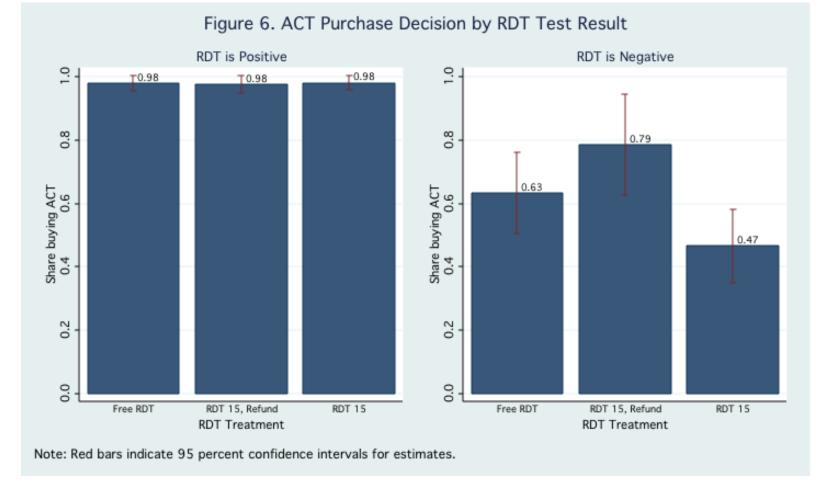
• RDTs do not significantly increase treatmentseeking at drug shop



	Dependent Variable is:					
	Sought Treatment	Tested Positive for Malaria				
		Conditional on				
		Seeking	Conditional on			
	Unconditional	Treatment	Purchasing ACT			
	(1)	(2)	(3)			
Specification 1: RDT Treatment Dummies (Omitted=No RDT)						
Free RDT	0.023	-0.028	0.042			
	(0.027)	(0.047)	(0.047)			
RDT 15, Refund	0.058**	0.055	0.067			
	(0.028)	(0.052)	(0.052)			
RDT 15	0.024	0.011	0.109**			
	(0.024)	(0.046)	(0.045)			
Mean DV for Omitted	0.415	0.675	0.679			
Specification 2: RDT Treatm ent Pooled (Q mitte d=No RDT)						
Any RDT	0.032	0.006	0.073*			
	(0.020)	(0.039)	(0.039)			
Mean DV for Omitted	0.415	0.675	0.679			
N	2608	754	686			

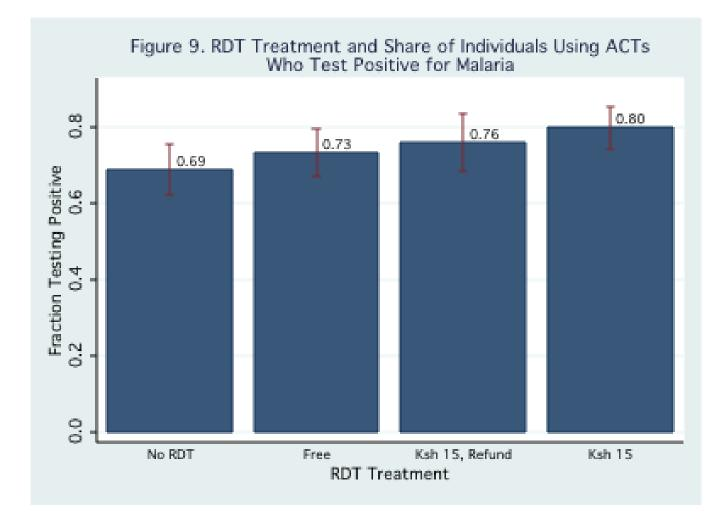
- RDTs have no significant effect on treatment seeking (Col. 1);
- RDTs have no significant effect on positivity of those who seek treatment (Col. 2)

Information Effects



- Almost everyone who tests positive buys ACTs
- Overall 65% of people who test negative buy ACTs; some variation across RDT treatment groups (but conf. intervals are large)

Overall Impact of RDTs on Targeting



	Dependent Variable is:					
	Sought Treatment	Tested Positive for Malaria				
		Conditional on				
		Seeking	Conditional on			
	Unconditional	Treatment	Purchasing ACT			
	(1)	(2)	(3)			
Specification 1: RDT Treatment Dummies (Omitted=No RDT)						
Free RDT	0.023	-0.028	0.042			
	(0.027)	(0.047)	(0.047)			
RDT 15, Refund	0.058**	0.055	0.067			
	(0.028)	(0.052)	(0.052)			
RDT 15	0.024	0.011	0.109**			
	(0.024)	(0.046)	(0.045)			
Mean DV for Omitted	0.415	0.675	0.679			
Specification 2: RDT Treatment Pooled (Omitted=No RDT)						
Any RDT	0.032	0.006	0.073*			
	(0.020)	(0.039)	(0.039)			
Mean DV for Omitted	0.415	0.675	0.679			
N	2608	754	686			

• RDTs increase fraction of ACT buyers who are positive by 7.3 percentage points (11%)

Why Don't People Adhere to Test Results?

- Belief that all fever is malaria is widespread & could be very hard to change presumptive treatment
- Non-adherence to test results common among clinicians
- Explanations:
 - Very certain that illness is malaria (can't move priors)
 - Status quo bias/habit
 - May also perceive high cost of false negative
 - Don't believe in the accuracy of test
 - Novelty/utility from test
 - Sunk costs of coming to shop/bargaining for hh resources
 - Don't believe in the skills of our field officers
- →Pursuing these questions in other research
- ➔Understanding the source of non-adherence to test results has implications for many point-of-use diagnostics

Cost Effectiveness

- Explore cost-effectiveness of three regimes:
- 1) Subsidized ACTs only
- 2) (1) + Subsidized RDTs
- 3) (2) + adherence to test results
- Also explore CE for all ages, ages 5+, ages 9+

Outcome measures:

- 1) **Pure financial** (total sub./100 patients, cost-per-dose to malaria-positive person)
- 2) **Targeting** (share ACTs taken by malaria-pos.)
- 3) Wastage (share total subsidy to malaria-neg)
- → Likely understate benefits of RDTs, ignoring impact on resolution of illness, disease resistance, learning...

Cost Effectiveness: Main Results

- When used for young children, RDTs are not financially attractive, even with perfect adherence
- This is because ACTs are relatively cheap for young children & because so many children are +
- Attractive from targeting/wastage perspective:
 i) Share total subsidy on malaria-neg ↓ 40 perc. pts
 ii) Share ACTs taken by mal+ ↓ 30 perc. Pts
- → When RDTs used for older children & adults, more financially attractive & dramatically reduce wastage & improve targeting
- ➔ In order for RDT subsidy to be cost-saving, however, adherence to test results must improve
- ➔ In lower endemicity areas (e.g. urban areas, higher elevation), RDTs much more C/E, even with moderate adherence to test

			High
	No RDT Regime	RDT Regime	Adherence RDT Regime
	(1)	(2)	(3)
All Ages			
Total Subsidy/100 Patients	68.9	110	96.7
Cost Per Dose ACT to			
Malaria+ Patient (USD)	1.02	1.59	1.40
Share Total Subsidy on			
ACTs to Malaria+	0.566	0.383	0.435
Share Total Subsidy on			
ACTs to Malaria-	0.434	0.163	0.049
Share ACTs Taken by			
Malaria+ Patients	0.677	0.769	0.939
Ages 5 and Over			
Total Subsidy/100 Patients	103	130	109
Cost Per Dose ACT to			
Malaria+ Patient (USD)	1.98	2.38	1.98
Share Total Subsidy on			
ACTs to Malaria+	0.469	0.391	0.468
Share Total Subsidy on			
ACTs to Malaria-	0.531	0.230	0.078
Share ACTs Taken by			
Malaria+ Patients	0.526	0.667	0.881
Ages 9 and Over			
Total Subsidy/100 Patients	119	136	109
Cost Per Dose ACT to			
Malaria+ Patient (USD)	3.32	3.16	2.53
Share Total Subsidy on			
ACTs to Malaria+	0.365	0.358	0.447
Share Total Subsidy on			
ACTs to Malaria-	0.635	0.285	0.107
Share ACTs Taken by			_
Malaria+ Patients	0.365	0.557	0.807

Conclusions

- Over-treatment is a huge problem (even in high-endemicity)
- Global burden of malaria estimates probably way too high (e.g. Senegal)
- Overtreatment much worse in areas w lower-endemicity
 - Study in Nairobi slums found that of 1000 febrile patients, nearly all malaria-neg, but most given anti-malarials anyway
- Bad news for several reasons:
 - 1) Huge strain on weak, over-burdened health care systems in Africa (out-patient malaria episodes are large share of visits)
 - 2) True cause of illness often overlooked. Pneumonia is leading cause of death for children. Presumptive malaria treatment delays antibiotic treatment and leads to severe pneumonia.
 - 3) Big waste of money. Our results suggest more than half ACT subsidies going to over 5's will be wasted
 - 4) Inefficiencies in antimalarial market, including sub-standard & counterfeit drugs & poor learning about efficacy of ACTs

Conclusions

- We find that even when made affordable and accessible, RDTs are no panacea
- Behavior patterns we see (high uptake of RDTs among treatment seekers, no selection effects of RDTs, poor adherence to test results) suggest that people have strong priors about malaria & are often wrong
- Benefits of improving access and adherence to diagnostics for public health system functioning & aid effectiveness are potentially huge